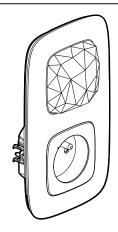
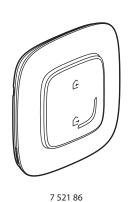


# Valena™ Allure Connected starter pack

Cat. Nos: 7 525 95 - 7 526 95 - 7 527 95 - 7 528 95 - 7 529 95 7 525 86 - 7 526 86 - 7 527 86 - 7 528 86 - 7 529 86





### 1. USE

This pack enables you to create a connected installation in your home.

It can be used to control lighting, roller shutters and electrical equipment plugged into connected sockets:

- using your smartphone and the Home + Control app
- using voice assistants
- from the general control at the entrance to your home

#### **Comprises:**

#### • A Control socket (Zigbee relay/WiFi)

7 525 95

Installation in 1-gang box 40 mm deep (minimum), instead of a standard socket outlet.

Claw and/or screw fixing.

Connected socket which can be controlled by a wireless lighting control and/or remotely via your smartphone.

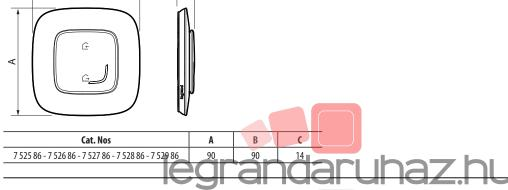
The socket can be used to measure instantaneous and total consumption of the connected device, which can be viewed on the Home + Control app. One-piece mechanism (grid + mechanism).

- A wireless general control, used to control leaving home/coming home scenes involving lights, roller shutters and connected sockets.
- Fixes directly on the wall or screws onto a flush-mounting box. Multi-gang versions can be combined with other wiring accessories.
- Fits on a piece of furniture (movable).

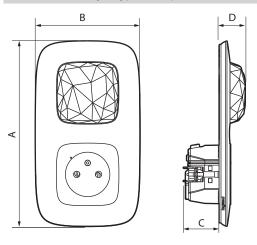
# 2. RANGE

Description	White	lvory	Aluminium	Black	Pearl
Franco-Belgian connected relay socket. Supplied complete with finishing plate and site protection cover. Equipped with a RESET button (hidden) used to return to factory settings.	7 525 95	7 526 95	7 527 95	7 528 95	7 529 95
Additional wireless general control. Supplied complete with battery, finishing plate. Equipped with an LED indicator (configuration) and a RESET button (hidden) used to return to factory settings. Repositionable self-adhesive fixings supplied.	7 525 86	7 526 86	7 527 86	7 528 86	7 529 86

# 3. DIMENSIONS (mm)

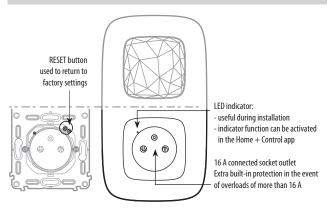


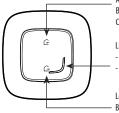
### 3. DIMENSIONS (mm) (continued)



Cat. Nos	Α	В	C	D
7 525 95 - 7 526 95 - 7 527 95 - 7 528 95 - 7 529 95	162	91.5	31.5	23

#### 4. OPERATION



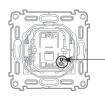


Arrival scenario when pressed at the top: By default, switches on the connected sockets. Can be customised with the Home + Control app.

# LED indicator:

- useful during installation
- when pressed, burst flashes red if the battery power is low.

Leaving scenario when pressed at the bottom: By default, switches off all the lights in the installation Can be customised with the Home + Control app.



Technical data sheet: F02606EN/00

RESET button used to return to factory settings.



The starter pack is pre-paired at the factory.

Never perform a factory RESET on the control socket and the wireless general control at the same time, as this may render them unusable.

# 5. CONNECTION

#### Control socket

Terminal type: automatic Terminal capacity: 2 x 2.5 mm<sup>2</sup> Stripping length: 11 mm

### **6. TECHNICAL CHARACTERISTICS**

### ■ 6.1 Mechanical characteristics

#### **Control socket:**

Protection against impacts: IK 04

Protection against solid bodies and/or liquids:

IP 20 without cover plate and plate

IP 40 assembled product

#### **General control:**

Protection against impacts: IK 02

Protection against solid bodies and/or liquids:

IP 20 without rocker plate and plate

IP 40 for assembled product

#### ■ 6.2 Caractéristiques matières prise control

Sub-plate: PC Cover plate: PC Mechanism casing: PC

Support: Fibreglass-reinforced (20 %) PC Grey RAL 7016

Halogen-free **UV** resistant

Self-extinguishing:

 $850^{\circ}$  C / 30 s for insulating parts holding live parts in place.

650° C / 30 s for the other insulating components.

#### ■ 6.3 Electrical characteristics of control socket

Plate: ABS Sub-plate: PC Rocker late: ABS

Mechanism casing with grid: Fibreglass-reinforced (10 %) PC

Halogen-free **UV** resistant

Self-extinguishing: 650° C / 30 s

#### ■ 6.4 Electrical characteristics of control socket

Voltage: 110/230 V~ Current: 16 A Power: 3680 W max. Frequency: 50/60 Hz Standby consumption: 0.1 mA

WiFi technology 2.4 GHz (13 channels) - IEEE 802.11 b/g/n

ZigBee radio technology frequency: 2.4 GHz to 2.4835 GHz

Wireless mesh network, self-adaptive and secure (AES 128), conforming

to standard IEEE 802.15.4 (LR-WPAN)

Power level: < 100 mW

Range: 200 m of unobstructed space

10 m recommended between products indoors

### ■ 6.5 Electrical characteristics of general control

Powered by a CR2032 - 3 V lithium battery (supplied)

Battery life: 8 years for 10 activations a day

ZigBee radio technology frequency: 2.4 GHz to 2.4835 GHz

Wireless mesh network, self-adaptive and secure (AES 128), conforming

to standard IEEE 802.15.4 (LR-WPAN) Power level: REC 70-03 < 20 dBm

# ■ 6.6 Climate characteristics

Storage temperature: 0° C to + 45° C Usage temperature: +5° C to +45° C





Cat. Nos: 7 525 95 - 7 526 95 - 7 527 95 - 7 528 95 - 7 529 95 7 525 86 - 7 526 86 - 7 527 86 - 7 528 86 - 7 529 86

# 7. CARE

Clean the surface with a cloth.

Do not use acetone, tar-removing cleaning agents or trichloroethylene.

Resistant to the following products: Hexane (EN 60669-1), methylated spirit, soapy water, diluted ammonia, bleach diluted to 10%, windowcleaning products, pre-impregnated wipes.

The plates must not be painted.

**Caution:** Always test before using special cleaning products.



### 8. ACCESSORIES

0 648 71: Repositionable adhesive for wireless control (x 4 supplied)

### 9. STANDARDS AND APPROVALS

Technical data sheet: F02606EN/00

The undersigned, LEGRAND, declares that the radio-electric equipment type (7 525 95 - 7 526 95 - 7 527 95 - 7 528 95 - 7 529 95 - 7 521 86 - 7 525 86 7 526 86 - 7 527 86 - 7 528 86 - 7 529 86) complies with directive 2014/53/EU.

The full text of the EU declaration of conformity is available on the following website: www.legrandoc.com

