
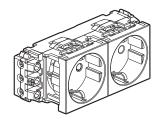


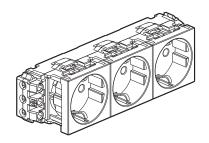
Mosaic™

Cat. No(s): 0 776 01/02/03/04/11/12/13/14/21/22/23/24

Socket for DLP trunking, monting with support German standard







0 776 01 0 776 02 0 776 03

1. DESCRIPTION

Socket outlets with shutters, with connection at both sides, for mounting on DLP trunking in conjunction with supports. Install one socket by support frame.

2. RANGE

2 P+E socket outlets - 2 modules

	○ White ● Red	0 776 01 0 776 11
	Red tamperproof	0 776 21

2 x 2 P+E socket outlets - 4 modules

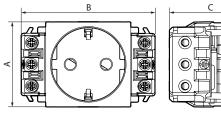
|--|

3 x 2 P+E socket outlets - 6 modules

2 x 2 P+E socket outlets - 8 modules



3. OVERALL DIMENSIONS (mm)



Catalogue numbers	Α	В	С
0 776 01/11/21	45	71	44
0 776 02/12/22	45	116	44
0 776 03/13/23	45	161	44
0 776 04/14/24	45	206	44

4. CONNECTION

Type of terminals: with screws Number of terminals: 6 Terminal capacity: 2 x 2.5 mm² Stripping length: 10 mm

5. TECHNICAL CHARACTERISTICS

■ 5.1 Mechanical characteristics

Impact tests: IK 04

Protection against solid bodies and liquids: IP 40

■ 5.2 Material characteristics

Base: ABS Cover plate: PC Halogen free UV resistant

Self-extinguishing:
+ 850° C / 30 s for insulating parts holding live parts in place
+ 650° C / 30 s for other parts made of insulating materials.

■ 5.3 Electrical characteristics

Voltage: 250 V~ Current:16 A

■ 5.4 Climatic characteristics

Storage and use temperature: - 15° C to + 70° C

6. MAINTENANCE

Surface cleaning with a cloth.

Do not use: acetone, tar remover, trichloroethylene.

Caution: A preliminary test should be carried out if other specific cleaning products are to be used.

Socket for DLP trunking, monting with support **German standard**

7. ACCESSORIES

Tamperproof insert



Fixes directly onto the 2P+E plug of the appliance to be connected to the tamperproof socket

0 502 99

Cable end fitting



Prevents tension on the connection between the wire and socket if the cable is pulled.

0 898 07

Supports		65 mm	85 mm
	2 modules	0 109 52	0 109 92
	4 modules	0 109 54	0 109 94
	6 modules	0 109 56	0 109 96
	8 modules	0 109 58	0 109 98

8. STANDARDS AND APPROVALS

Compliance with standards of installation and manufacturing. Refer to e. catalogue.

